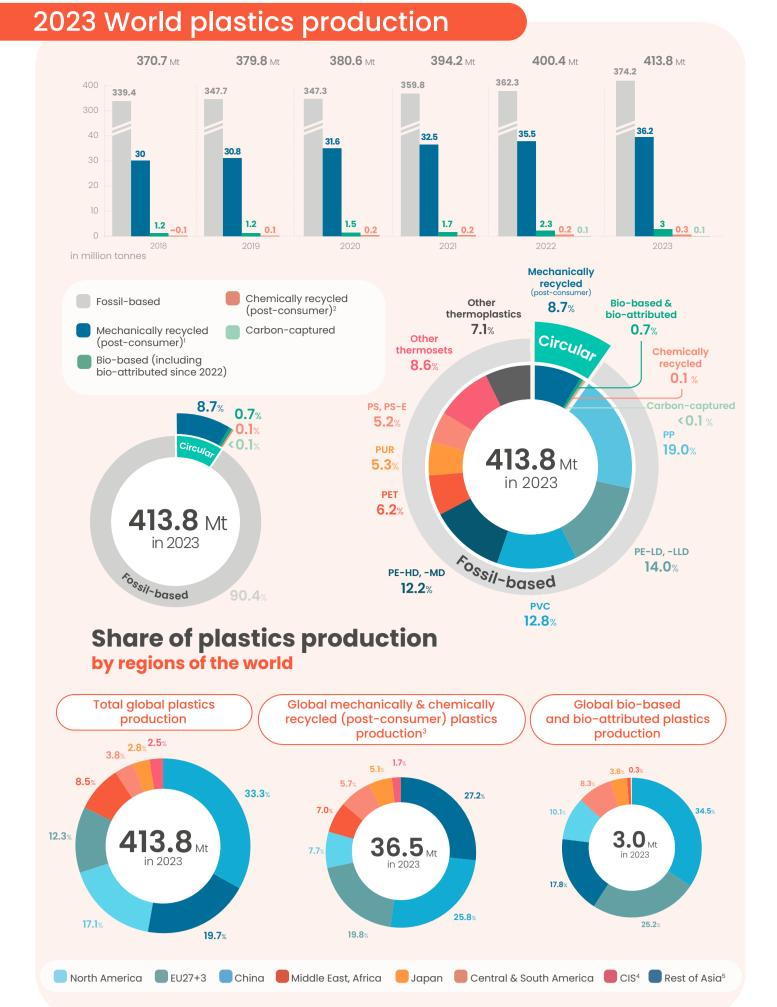




Plastics – the *fast* Facts 2024

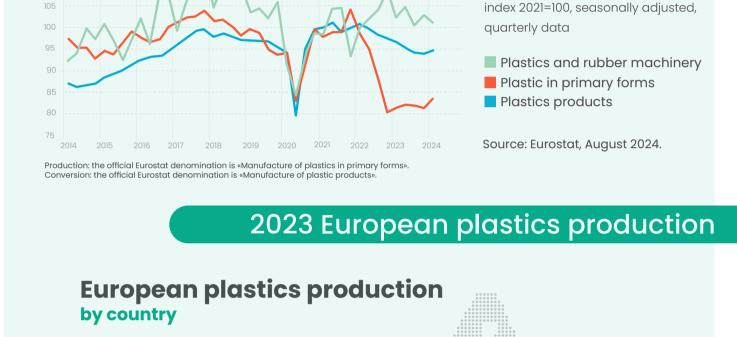
"Plastics - the fast Facts" 2024 shows 2023 preliminary global and European plastics production data. It also provides 2023 European plastics industry's key economic figures, trade balance and top trade partners.

For a more complete and in-depth analysis of the plastics circular economy in Europe, please refer to Plastics Europe's biennial "Circular Economy for Plastics – A European Analysis" reports.



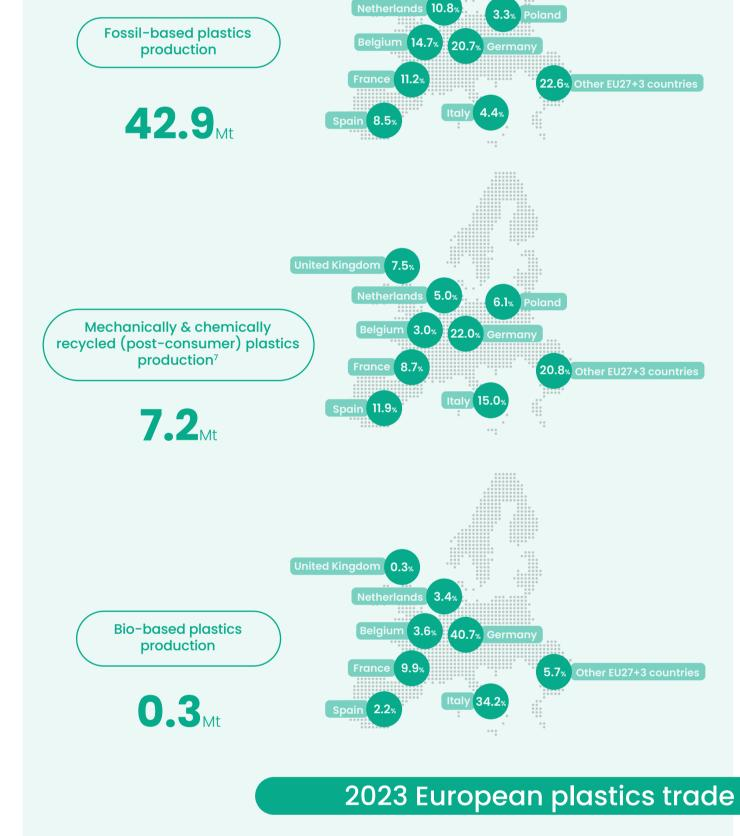
62.3 Mt **60.2** Mt **60.8** Mt **58.9** Mt **54.0** Mt **57.7** Mt 8 7.1 6 0.3 0.3 0.7 in million tonnes Bio-based (including Fossil-based bio-attributed since 2022) Mechanically recycled (pre-consumer) Chemically recycled Mechanically recycled Mechanically (post-consumer) (post-consumer) Other recycled (post-consumer) 5.8 % thermosets Mechanically recycled 13.2% 7.6% (pre-consumer) Bio-based & Other bio-attributed thermoplastics 1.4% 10.9% Chemically recycled 5.8% **PET** 0.2 % 13.2% 4.7% **54** Mt 1.4% PS, PS-E in 2023 **5.2**% **15.7**% in 2023 **PUR** rossil-based **5.5**% rossil-based PE-HD, -MD 8.3% PE-LD, -LLD PVC 13.1% 8.4% Plastics production industry indexes in EU27

2023 European plastics production



3.8%

United Kingdom



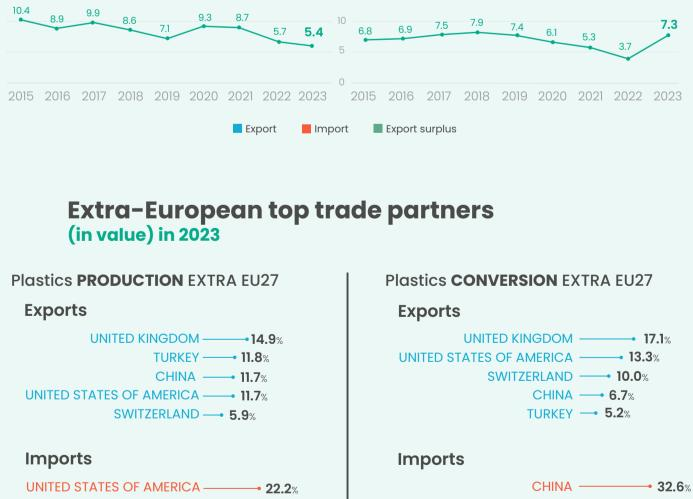
33.8 28.0 24.1

Trade balance

43.1

Plastics CONVERSION EXTRA EU27

34.1



45 40

35

30

15

30.7

29.4

37.5

European trade balance

33.2

26.0 24.3

16.7

(in value) in 2023

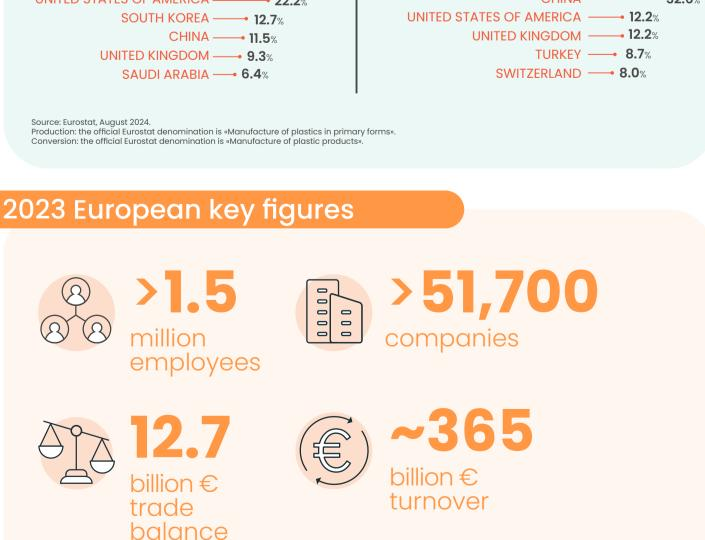
Plastics **PRODUCTION** EXTRA EU27


26.7

16.3

27.3

20.2





of the total post-consumer recycled plastics.

European production⁸

. production



plastics in



14.8%

Share of circular

Europe's share of global plastics production

- 1. Data developed for 2018; data for following years are based on estimations and statistical projections.
 2. Chemically recycled plastics production is estimated at ~0.32 Mt, based on available data, with the fuel-use exempt mass balance attribution rule. This method includes secondary chemicals which can be used for the production of plastics and other materials.

 3. For data availability recycled plastics represent a small share of the total post-propulator recycled plastics.
- of the total post-consumer recycled plastics.
 4. Commonwealth of Independent States : Armenia, Azerbaijan, Belarus, Kazakhstan, Kyrgyzstan, Moldova, Russia, Tajikistan, Turkmenistan and Uzbekistan. 5. Includes Asian countries (except China & Japan), Oceania, Turkey and Ukraine.
 6. Chemically recycled plastics production is estimated at ~0.12 Mt, based on available data, with the fuel-use exempt mass balance attribution rule. This method includes secondary chemicals which can be used for the production of plastics and other materials.

7. For data availabilitý reasons, mechanically and chemically recycled plastics cannot be shown separately. Chemically recycled plastics represent a small share

8. This number excludes pre-consumer recycled plastics production (pre-consumer recycled plastics means recycled plastics from waste arising from the plastics production and converting processes). The "Plastics Transition" roadmap defines 'circular plastics' as an overarching term including post-consumer recycled plastics, plastics from bio-based feedstock, and from carbon-capture, excluding pre-consumer. Sources: Conversio Market & Strategy GmbH and nova-Institute. Structural data of the European plastics industry are 2023 Plastics Europe estimations based on 2020 Eurostat official data. Plastics - the fast Facts data are rounded preliminary estimations.

waterproofing, or within the production of cosmetics, medicines or chemical processes). PVC-, PO- and PU-fibers are included, whereas PA, PET-, PBT-fibers, or acryclic polyesters are not included. Note: Plastics Europe is adapting its datasets on a continuous basis, to offer the best available data that can help to address today's sustainability challenges. This means that historical data sometimes needs to be adapted

Scope: World or EU27+3 (unless specified otherwise). Polymers that are not used in the conversion of plastic parts and products are not included (i.e. quantities used for adhesives, sealants, coatings, paints, varnishes, textiles,